



Material

TRG30, TRG45, TRG60, TRG90, TRG105 and TRG120:

- Recycled PP (100% recycled material)
- Injection moulded copolymer polypropylene
- Manufactured in ISO 9002 certified factories
- 90° ribs guide tree roots downwards
- Reinforced double top rib, resistant to repeated foot traffic and against spring roots to prevent overgrowth
- UV-stabiliser additive to prevent adverse effects of sunlight
- Ground anchors to prevent the panel from being pushed up out of the soil
- Produced in Europe

TRG30, TRG45 and TRG60:

■ Panels are 60 cm wide

TRG90, TRG105, and TRG120:

- These panels can be interlinked in order to bridge any cables or piping encountered
- Panels are 75 cm wide






Root Guiding

The GreenMax Tree Root Guide was designed to prevent root growth from lifting and damaging paving. Its panels feature special guide ribs which redirect tree roots deeper into the soil. The Root Guide can be used within two metres of the tree. Conventional root barriers do not guide roots and therefore offer no stability and limit the growing space.

Research shows that some right-angled 90 degree guide ribs are effective enough to prevent against rotating roots and guide the roots downwards instead. To prevent roots lifting the panels, horizontal ground anchors fix the panels in place. Our panels meet all requirements of root guidance. In addition, the TRG panels are also equipped with a double top edge. The rim prevents root growth over the panels and prevents cracking entry of the screens.

Root guidance has been in use since 1976, invented by the then founder of DeepRoot. The system has proved itself being in thousands of projects ever since. However, it is still essential to use the product in the correct way, which is very simple.

Dimensions panel								
Туре	Panel height	Width	Thick- ness	Per box	Per m¹			
TRG30/LR30	30 cm	60 cm	2 mm	40 PCS	24 m ¹			
TRG45/DR45	45 cm	60 cm	2 mm	26 PCS	15,6 m ¹			
TRG60/DR60	60 cm	60 cm	2 mm	20 PCS	12 m ¹			
TRG90/LR90	90 cm	75 cm	2 mm	Deliverd by piece	0,75 m ¹			
TRG105/LR105	105 cm	75 cm	2 mm	Deliverd by piece	0,75 m ¹			
TRG120/LR120	120 cm	75 cm	2 mm	Deliverd by piece	0,75 m ¹			





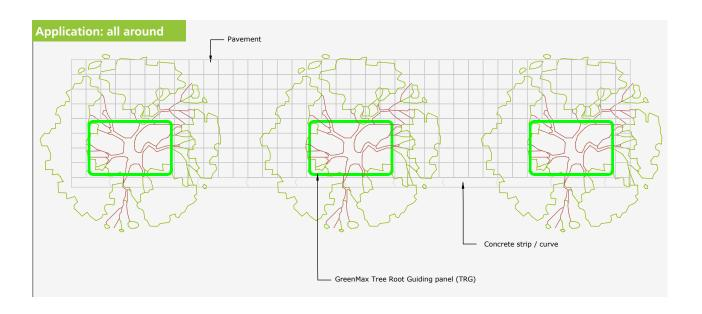
Application of Root Guiding Panels all around installation:

Type TRG45 sliding panel, TRG60 sliding panel

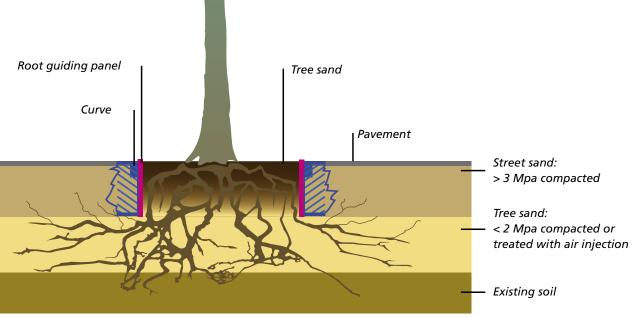
Protect the surrounding hard landscaping on all 4 sides of the tree with root guide panels. Use the maximum available space within the tree pit to ensure maximum uncompacted soil and free root space for the tree, and a good quality root guidance. Take enough space for the trunk flair as the tree grows to reach its mature size.



	Dimensions panel					
	Panel heigth	Туре	Width	Thick- ness	Per box	
New!	45 cm	TRG45 sliding panel	From 48 till 85 cm	2 mm	8 angles per box (suitable for 2 tree pitts)	
	60 cm	TRG60 sliding panel	From 48 till 85 cm	2 mm	8 angles per box (suitable for 2 tree pitts)	







Also applicable in tree granulate